

It combines of the exclusive patented battery management technology, enabling the life span of battery to last for over 8 years.



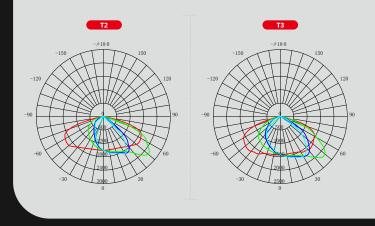


PIR motion detection system that automatically regulate the light source from full bright to dim mode to increase battery autonomy.




Bat Wing Light Distribution

The new lens design improves the lighting effect and lighting uniformity, while also increasing light coverage.



Dynamic Intelligent Sensing System

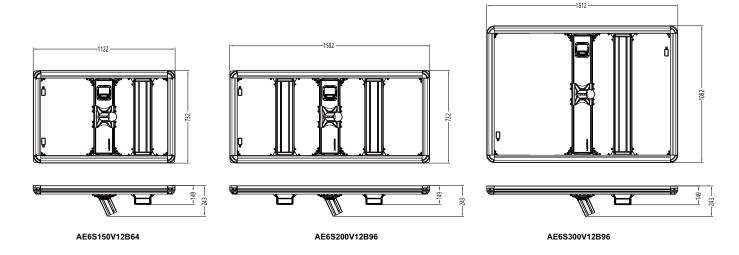
Leadsun has created an autonomous adaptive lighting control system which is achieved by sensing an approaching vehicle or pedestrian using PIR sensors and integrated 2.4Ghz wireless transmission modules, then switching ON a block of streetlights ahead of the vehicle with higher intensity lighting. As the vehicle passes by, the trailing lights turn dim automatically; When there are no vehicles detected, then all the lights will remain dim.



AE6 Solar Power Supply System Specifications

Model No.		AE6S150V12B64	AE6S200V12B96	AE6S300V12B96			
Physical Paramet	ers						
Power of PV Module (W)		150 200		300			
Lithium Battery Capacity (Ah/Wh)		64Ah (820Wh)	96Ah (1229Wh)	96Ah (1229Wh)			
Net Weight of Product (kg)		26	37	46.2			
Dimension of Product (mm)		1122(L)×733(W)×152(T)	1582(L)×733(W)×152(T)	1512(L)×1073(W)×152(T)			
Wireless Control Function (Optional)		√	√	√			
Light Parameters							
Working Mode		First 4 hours, 100% brightness. After the first 4 hours, 100% brightness when motion is detected and 20% brightness when there is no detection.					
Light Photosensitivity (lx)		30	30	30			
Packing Paramet	ers						
Main Package	Carton Size (mm)	1178(L)×195(W)×828(T)	1638(L)×195(W)×828(T)	1580(L)×195(W)×1165(T)			
	Gross Weight (kg)	29	39	50.2			
Extra Package (for Bracket)	Carton Size (mm)	205×170×235	205×170×235	205×170×235			
	Gross Weight (kg)	2.6	2.6	2.6			
Environment Req	uirement						
Charge Temperature		0°C~51°C	0°C~51°C	0°C~51°C			
Discharge Temperature		-20°C~51°C	-20°C~51°C	-20°C~51°C			
Storage Temperature (<3 months)		-20°C~45°C	-20°C~45°C	-20°C~45°C			
Storage Temperature (3~12 months)		-20°C~25°C	-20°C~25°C	-20°C~25°C			
Mounting Recom	mendation						
EPA (Effective Projected Area) (ft²)		4.49	6.33	8.86			
APA (Actual Projected Area) (ft²)		3.74	5.28	7.38			
Wind Load Rate (mph)		150	150	150			
Maximum Bracket Inner Diameter (mm)		90	90	90			
Top of Pole or Tenon OD (mm)		80~85	80~85	80~85			

Physical Dimensions (mm)



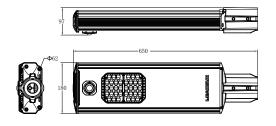
- * The light source contained in this luminaire shall only be replaced by the manufacturer or his service agent or a similar qualified person.
- * The torque setting for any bolts or screws used to secure the luminaire to the bracket is 14 N/m.
- * Use for outdoors only!

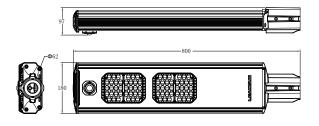


LED Light Head Technical DataSpecifications

Model No.	RS30	RS40	RS50	RS60	RS80
LED Module Parameters					
Light Output (W)	30	40	50	60	80
Typical Luminous Flux (Im)	5550	7200	9500	11400	14800
Optional Distribution	T2/T3	T2/T3	T2/T3	T2/T3	T2/T3
Color Temperature (K)	5000K	5000K	5000K	5000K	5000K
Physical Parameters					
Qty. of LED Chips	36	36	2×36	2×36	2×36
Motion Sensor	PIR or DISS				
Range of input Voltage (V)	22V	22V	22V	22V	22V
Net Weight (kg)	3.2	3.2	4	4	4
Dimension of Product (mm)	650×180×97	650×180×97	800×180×97	800×180×97	800×180×97
Visual Angle	140°×70°	140°×70°	140°×70°	140°×70°	140°×70°
Storage Temperature	-20°C~45°C	-20°C~45°C	-20°C~45°C	-20°C~45°C	-20°C~45°C
Packing Parameters					
Dimension of Carton (mm)*(2 Set)	680×250×210	680×250×210	830×250×210	830×250×210	830×250×210
Gross Weight of Package (kg)*(2 Set)	8	8	10	10	10
Mounting Recommendation					
EPA (Effective Projected Area) (ft²)	0.57	0.57	0.70	0.70	0.70
APA (Actual Projected Area) (ft²)	0.47	0.47	0.58	0.58	0.58
Wind Load Rate (mph)	130	130	130	130	130
Top of Pole or Tenon OD (mm)	60	60	60	60	60
Installation Height (m)	5~8	5~8	7~10	7~10	8~12
Installation Distance (m)	20~30	20~30	25~40	30~45	35~45

Physical Dimensions (mm)





RS30/RS40 RS60/RS80/RS50

- * The light source contained in this luminaire shall only be replaced by the manufacturer or his service agent or a similar qualified person.
- * The torque setting for any bolts or screws used to secure the luminaire to the bracket is 14 N/m.
- * Use for outdoors only!

